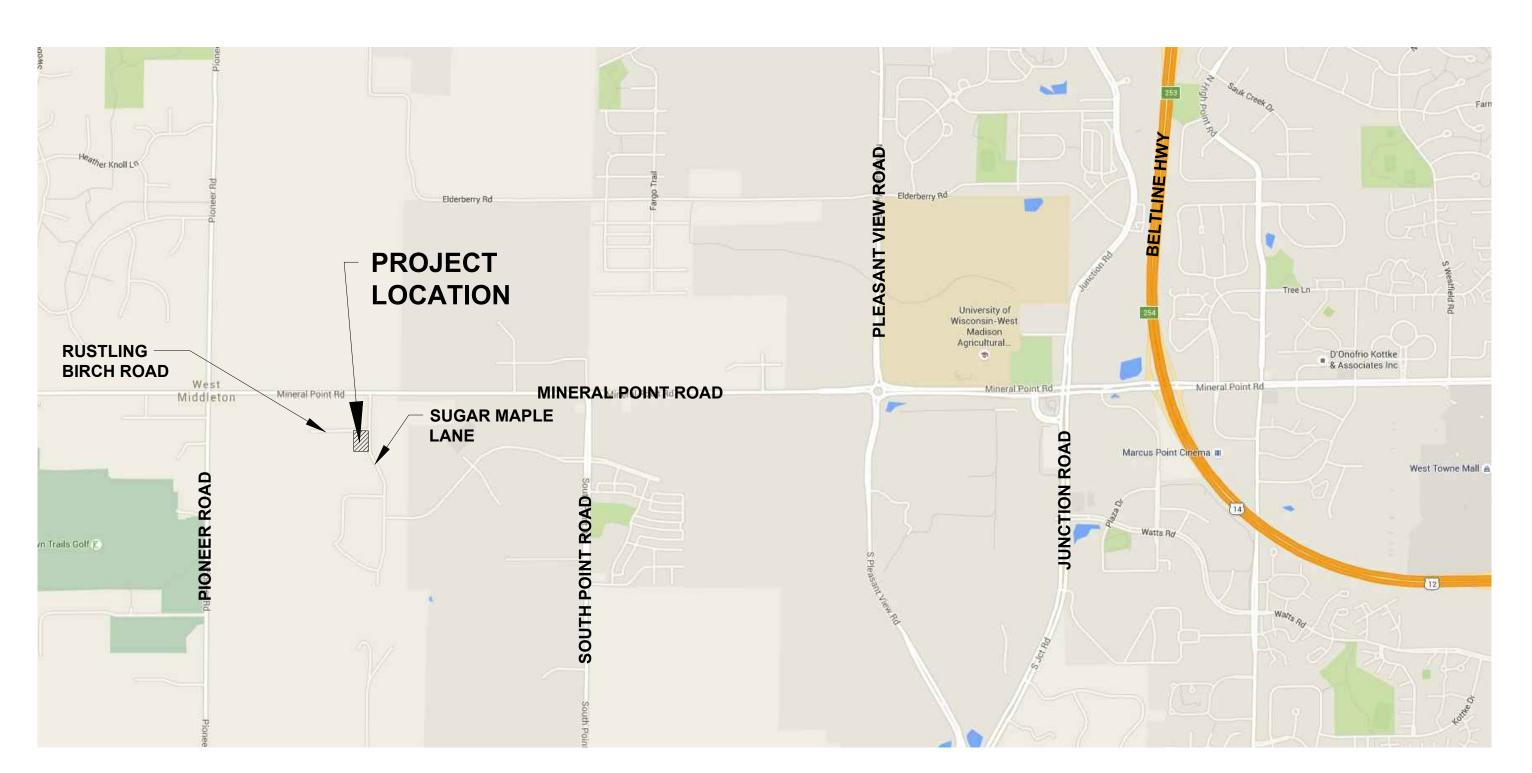
BIRCHWOOD POINT PARKLAND IMPROVEMENTS SUGAR MAPLE PARK



PROJECT LOCATION - NOT TO SCALE

SHEET INDEX

COVER SHEET C001 **EXISTING SITE PLAN** PROPOSED SITE PLAN C200 GRADING & EROSION CONTROL PLAN UTILITY PLAN C400 LANDSCAPE PLAN C500 C600 **CONSTRUCTION DETAILS CONSTRUCTION DETAILS** C601 C602 **CONSTRUCTION DETAILS**



City of Madison Department of Public Works PARKS DIVISION

City-County Building, Suite 104 210 Martin Luther King, Jr. Blvd. PO Box 2987 Madison, WI 53701-2987





PROJECT:

BIRCHWOOD POINT PARKLAND IMPROVEMENTS

SUGAR MAPLE PARK

252 SUGAR MAPLE LANE MADISON, WI 53703

Although every effort has been made in preparing these plans and checking them for accuracy, the contractor and subcontractors must check all details and dimensions of their trade and be responsible for the same.

Released for Construction 07-19-2016

CONTRACT #:

7603

SHEET TITLE:

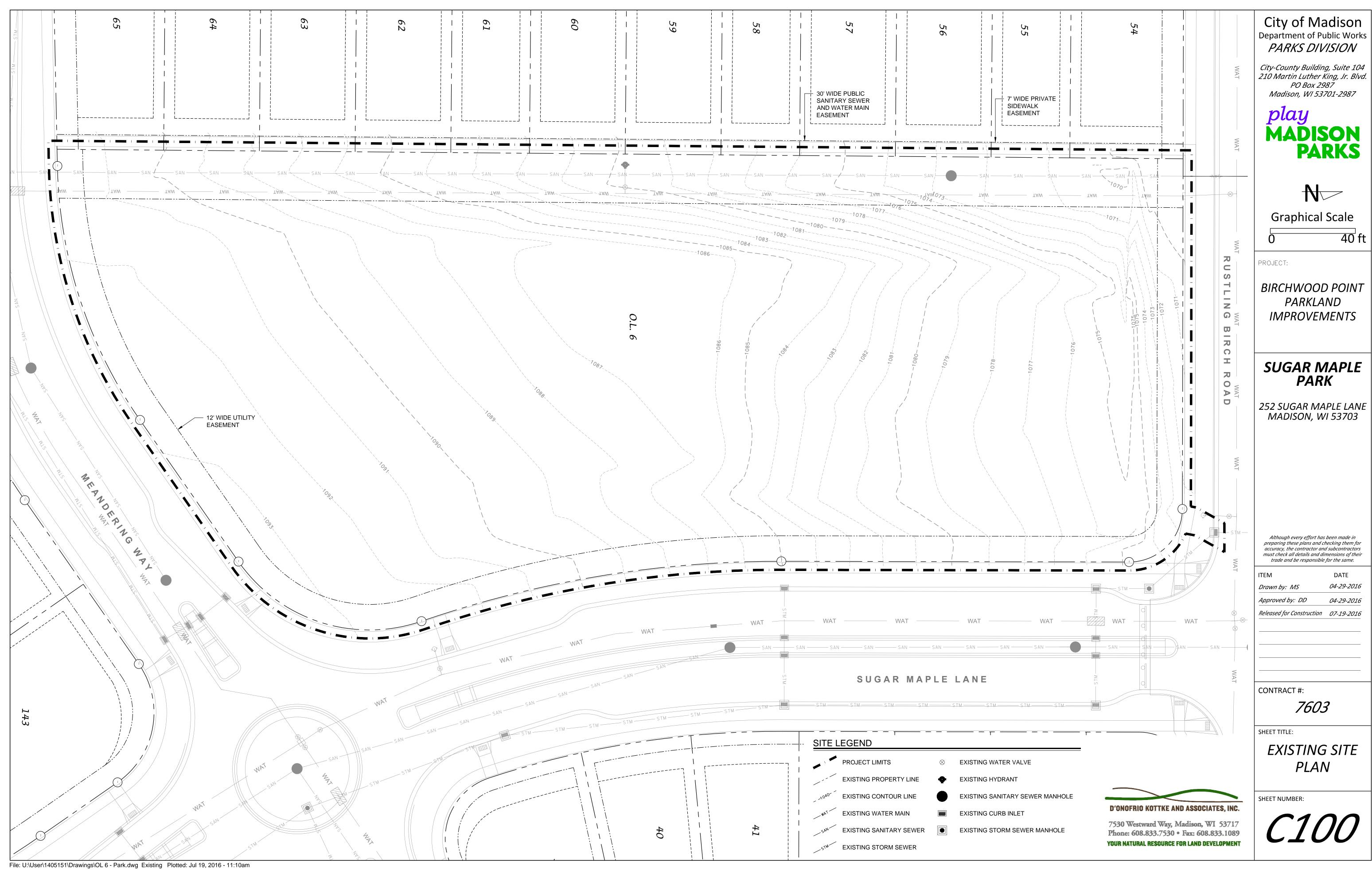
COVER SHEET

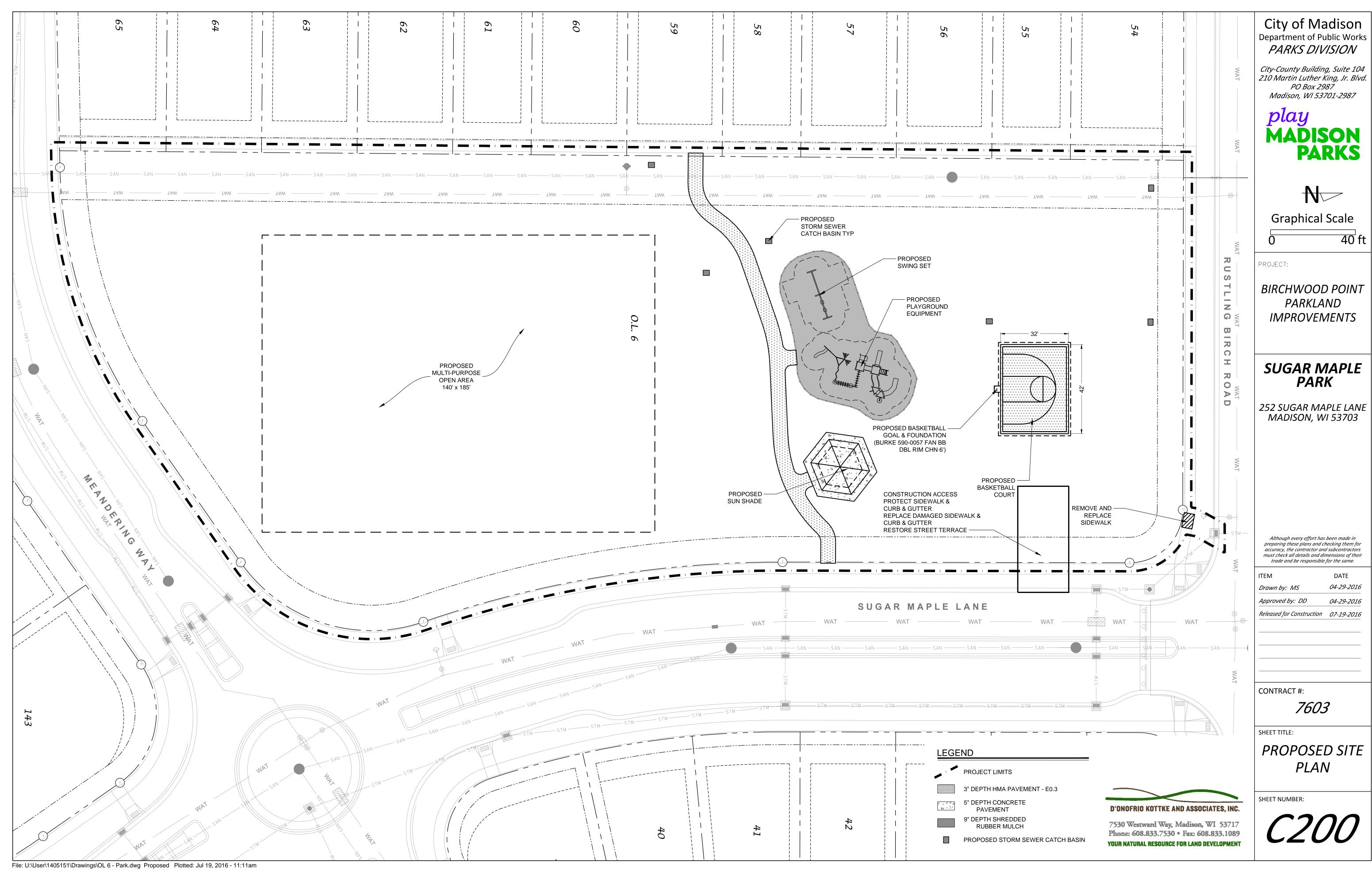


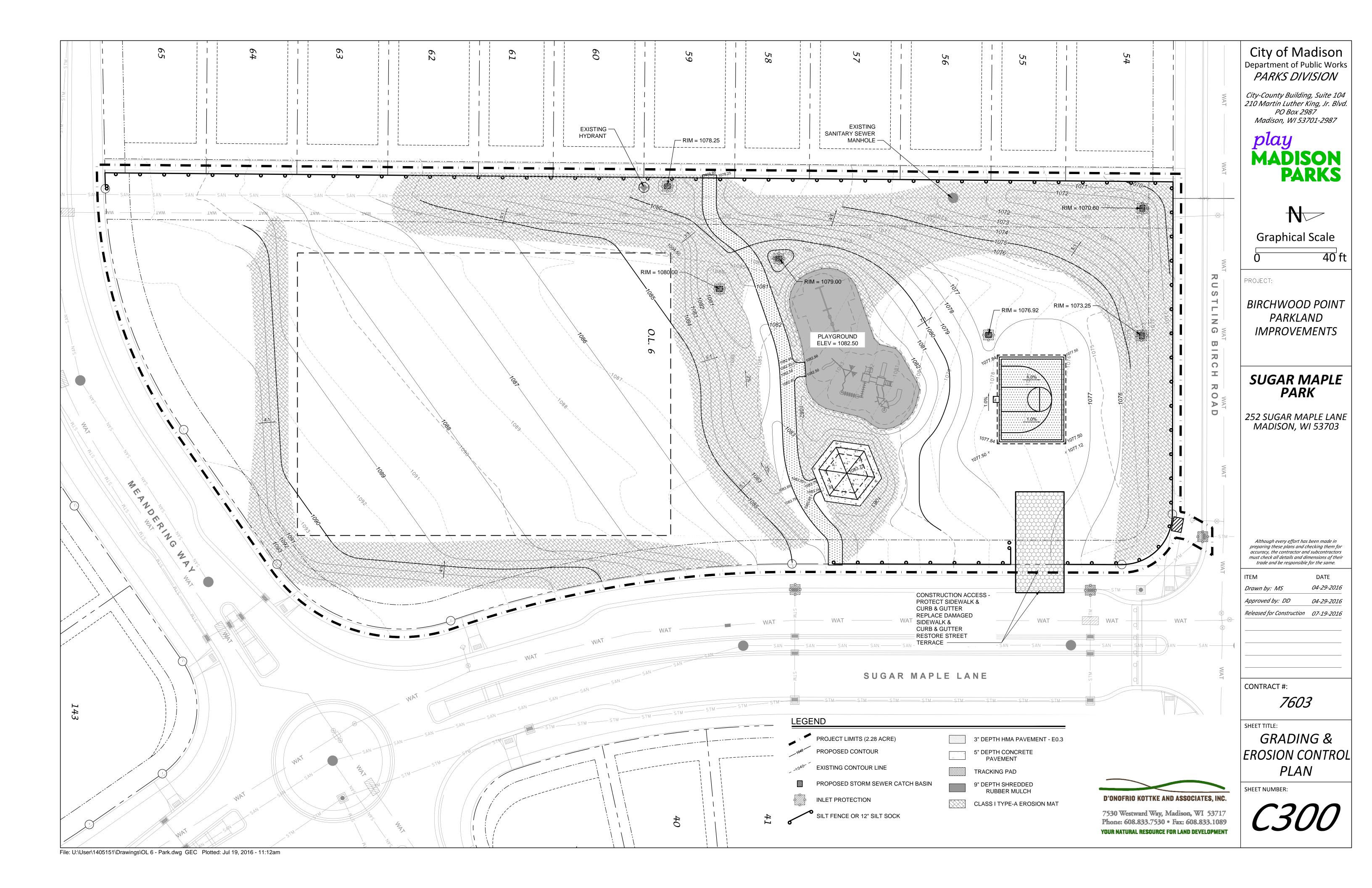
7530 Westward Way, Madison, WI 53717
Phone: 608.833.7530 • Fax: 608.833.1089
YOUR NATURAL RESOURCE FOR LAND DEVELOPMENT

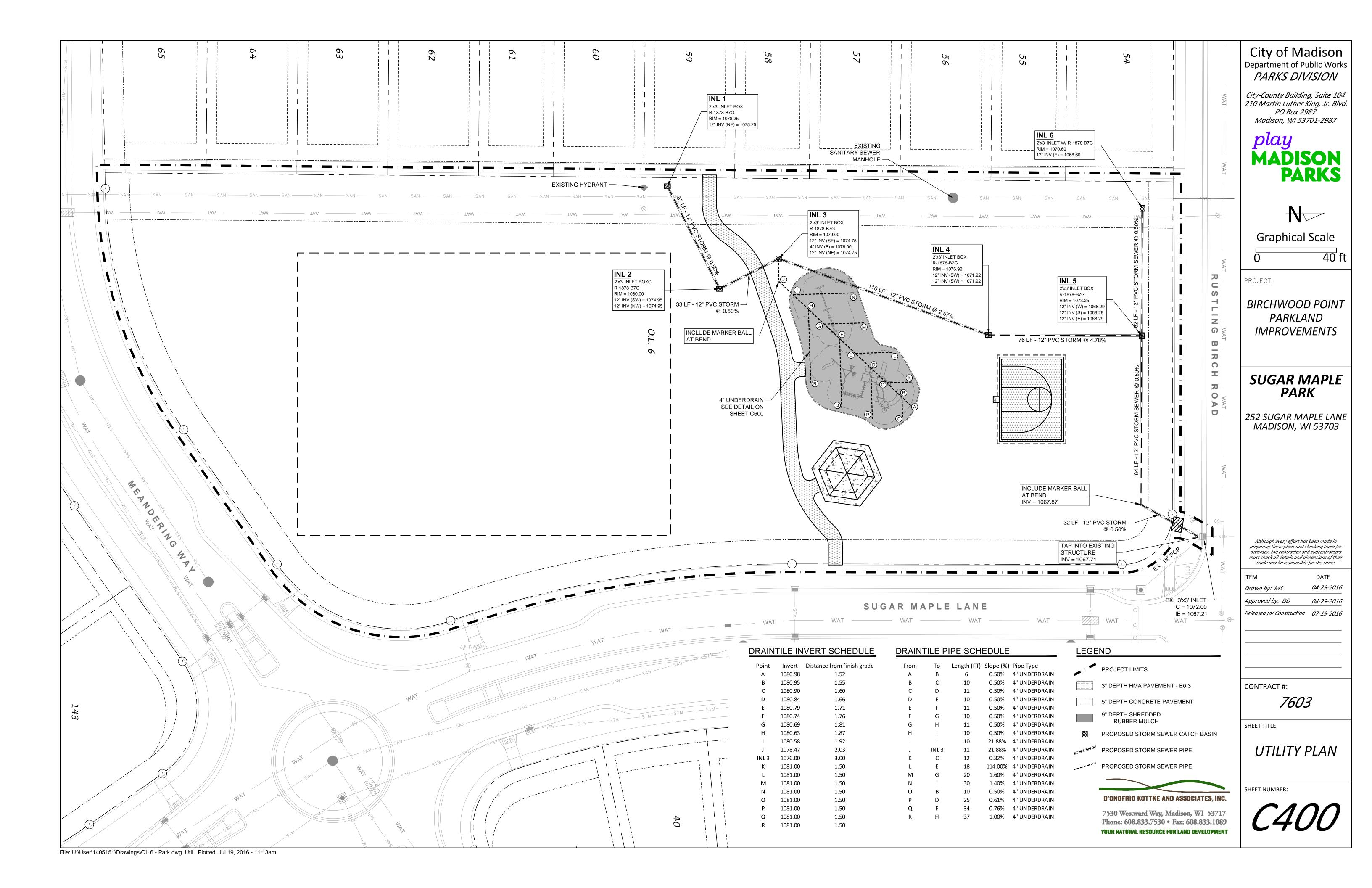
SHEET NUMBER:

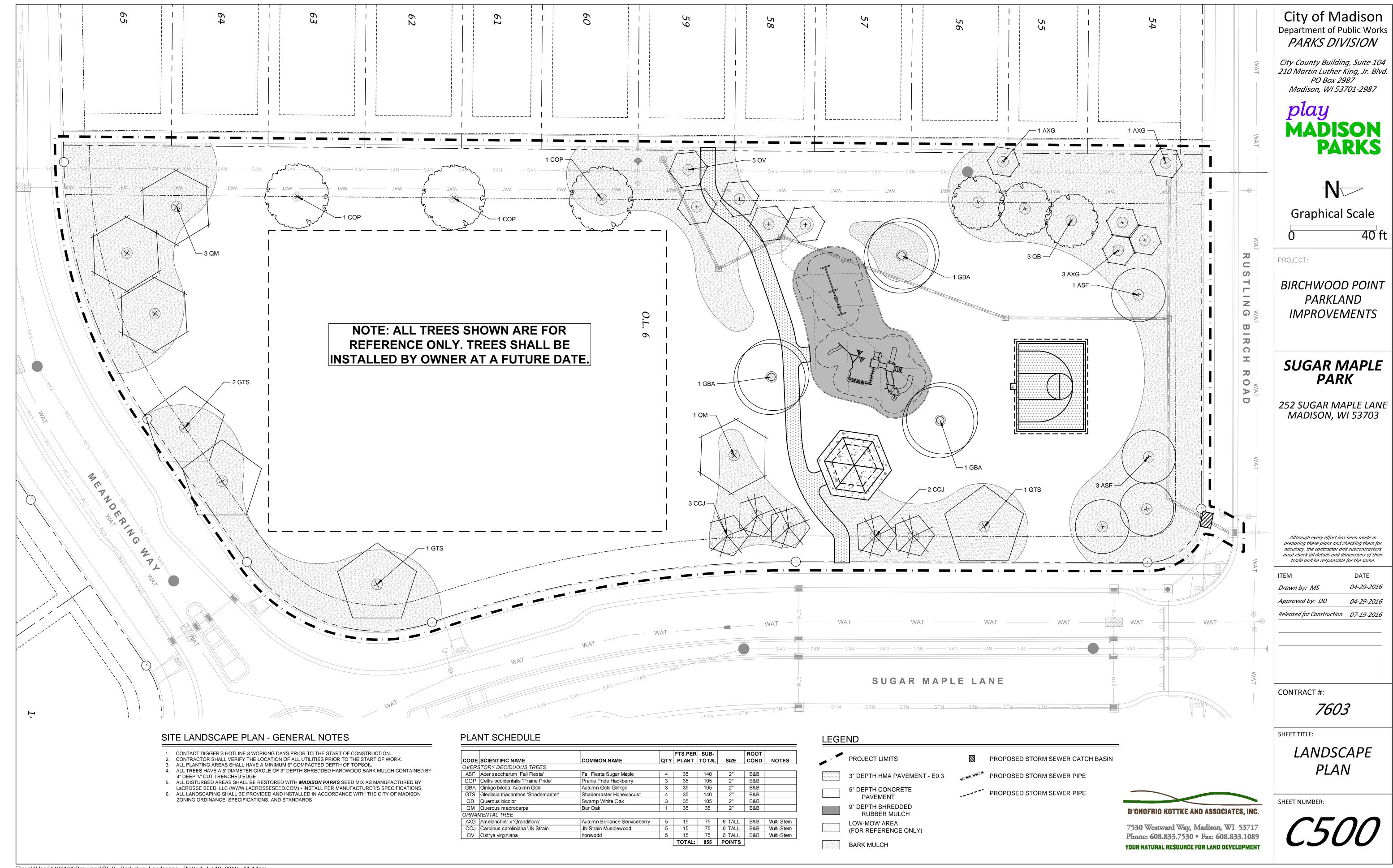
CO01

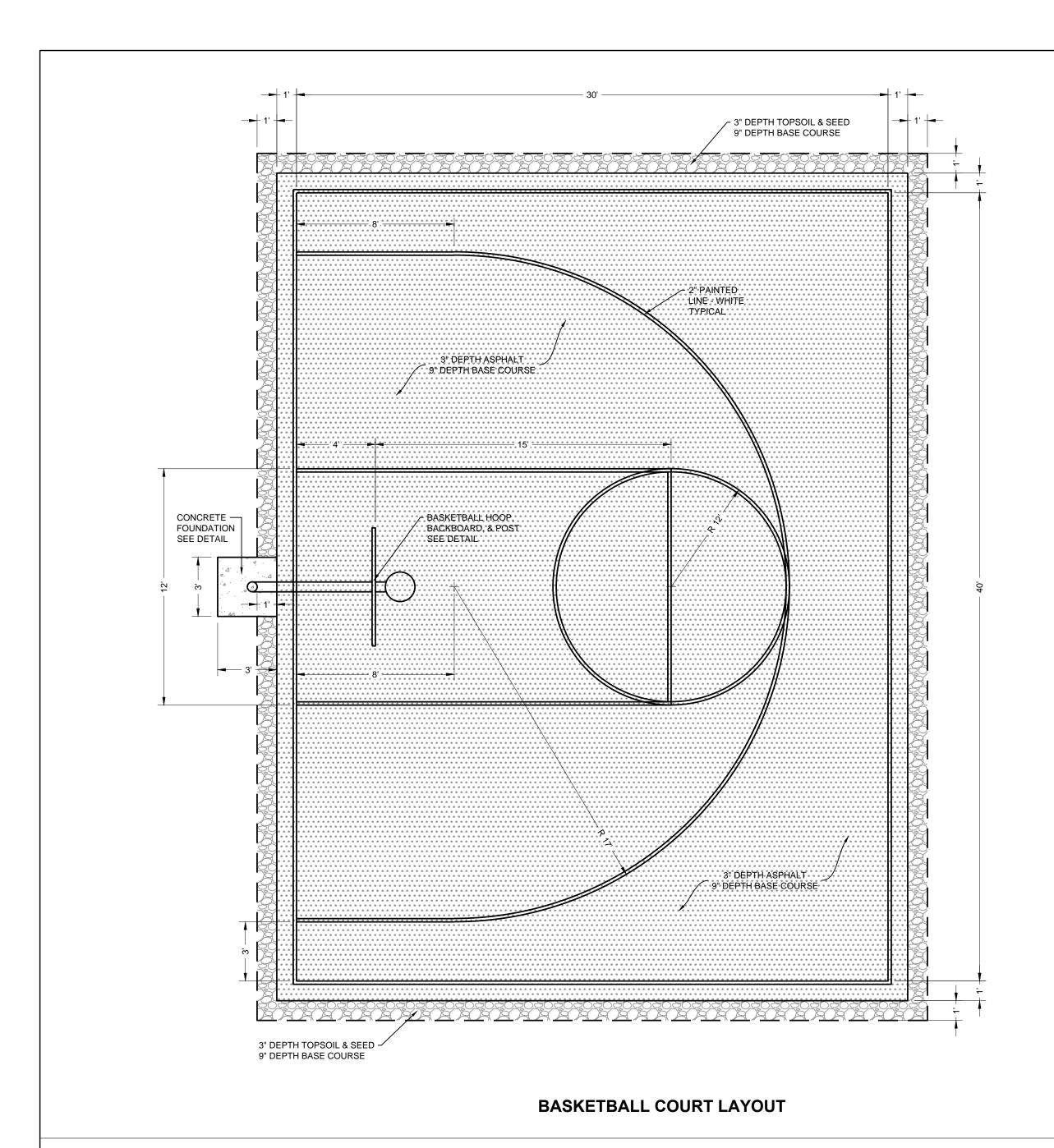


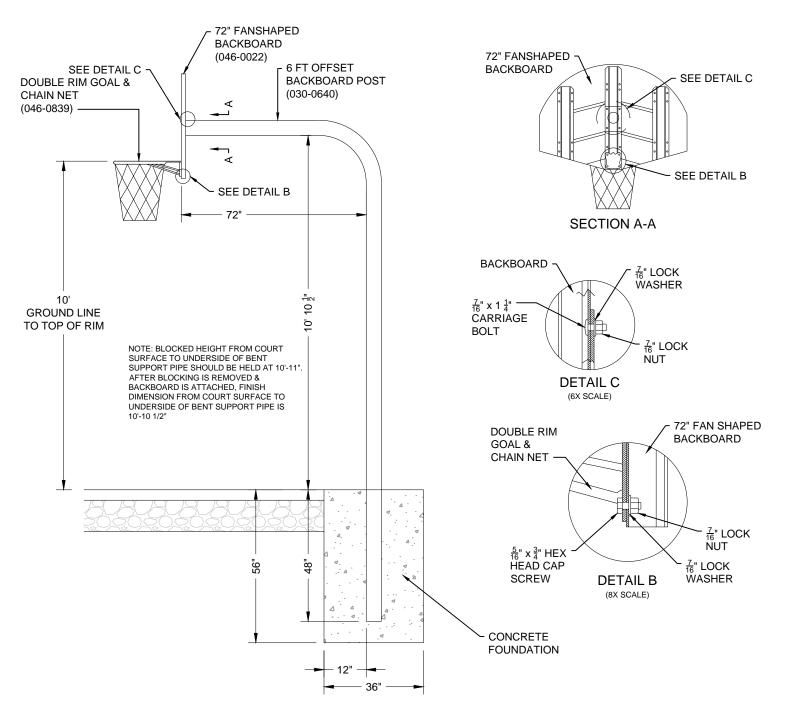












MADISON PARKS

1. BASKETBALL GOAL, POST, & BACKBOARD SHALL BE MODEL #590-0057 FAN BB DBL RIM CHN 6' AS MANUFACTURED BY BURKE

2. INSTALL BASKETBALL HOOP, POST & BACKBOARD PER MANUFACTURER'S SPECIFICATIONS & THESE SPECIAL

FOOTING SURFACE TO BE FLUSH WITH ADJACENT ASPHALT
 TOP 4" OF FOOTING SHALL BE FORMED & FINISHED WITH A

MEDIUM BROOM FINISH POLE SHALL BE CENTERED ON THE COURT

6. BACKBOARD SHALL BE PARALLEL TO BASE LINE

TOP OF RIM ELEVATION TO BE EXACTLY 10'-0" DISTANCE FROM FREE THROW LINE TO FRONT OF

BACKBOARD SHALL BE EXACTLY 15'-0" 9. CONTRACTOR SHALL REMOVE ALL EXCESS DEBRIS & GRAVEL & RESTORE DISTURBED AREAS AS A RESULT OF BASKETBALL HOOP, POST, & BACKBOARD INSTALLATION

10. ANY DAMAGE TO THE COURT SURFACE AS A RESULT OF BASKETBALL HOOP, POST, & BACKBOARD INSTALLATION SHALL BE REPAIRED BY THE CONTRACTOR.

PROJECT:

BIRCHWOOD POINT PARKLAND *IMPROVEMENTS*

City of Madison
Department of Public Works

PARKS DIVISION

City-County Building, Suite 104 210 Martin Luther King, Jr. Blvd. PO Box 2987

Madison, WI 53701-2987

play

SUGAR MAPLE PARK

252 SUGAR MAPLE LANE MADISON, WI 53703

Although every effort has been made in preparing these plans and checking them for accuracy, the contractor and subcontractors must check all details and dimensions of their trade and be responsible for the same.

ITEM DATE 04-29-2016 Drawn by: MS

Approved by: DD 04-29-2016 Released for Construction 07-19-2016

CONTRACT #:

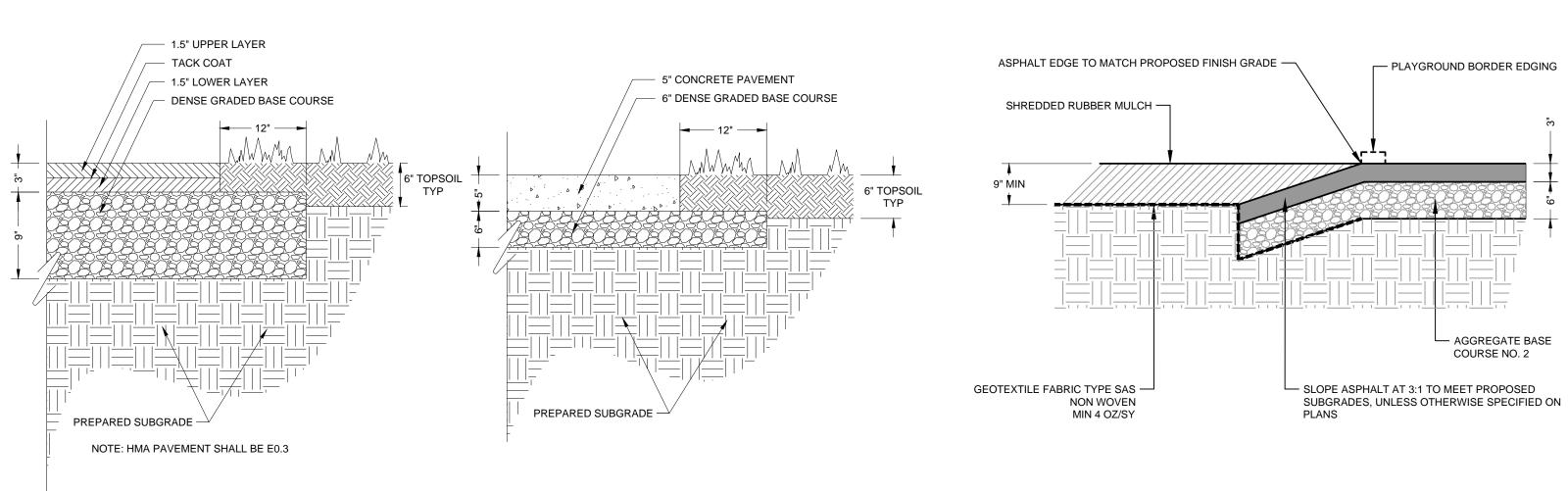
7603

SHEET TITLE:

DETAILS

SHEET NUMBER:

BASKETBALL HOOP, POST, & **FOUNDATION DETAIL**



PAVEMENT EDGE AT PLAYGROUND

CONCRETE PAVEMENT

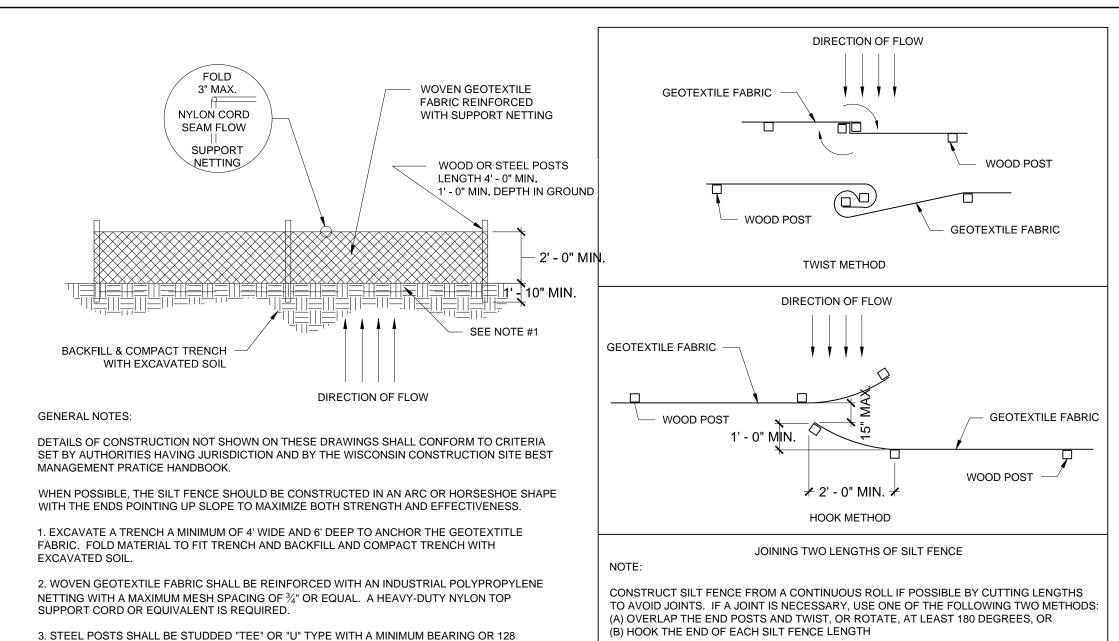
2" LIP BETWEEN TUFF TIMBERS AND FINAL PLAYGROUND SURFACING SHREDDED -GRADE RUBBER MULCH **→** 4" | - PROPOSED LANDSCAPE STRUCTURES TUFF TIMBERS EDGING PER MANUFACTURER'S INSTALLATION 4" PERORATED PVC DRAIN PIPE WITH SOCK 0.5% MIN SLOPE - PLAYGROUND SUBGRADE MIN 9" FROM PLAYGROUND OPEN GRADED BASE COURSE WI DOT GRADATION NO.2 -SURFACE FINISHED GRADE FOR SHREDDED RUBBER AS SPECIED IN SECTION 501.2.5.4.4 OF WISDOT STANDARD SPECIFICATIONS GEOTEXTILE FABRIC TYPE SAS NON WOVEN MIN 4
OZ/SY

TYPICAL PLAYGROUND SURFACING & UNDERDRAIN

D'ONOFRIO KOTTKE AND ASSOCIATES, INC. 7530 Westward Way, Madison, WI 53717 Phone: 608.833.7530 • Fax: 608.833.1089

YOUR NATURAL RESOURCE FOR LAND DEVELOPMENT

HMA PAVEMENT



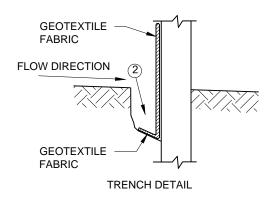
SILT FENCE

LBS./LINEAL FOOT (WITHOUT ANCHOR). FINISH ANCHORS RESISTANT TO POST MOVEMENT ARE

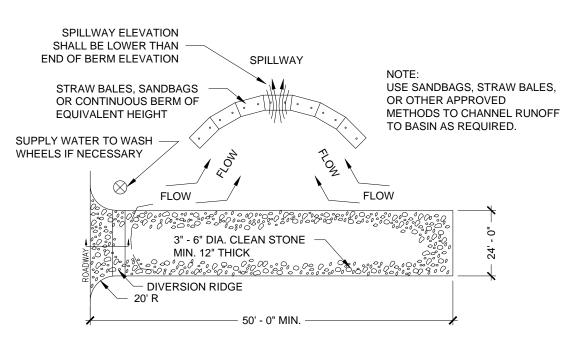
REQUIRED. WODD POSTS SHALL BE A MINIMUM SIZE OF 4" DIAMETER OR 1 ½" x 3 ½", EXCEPT

WOOD POSTS FOR GEOTEXTILE FABRIC REINFORCED WITH NETTING WHICH SHALL BE A

MINIMUM SIZE OF 1 $\frac{1}{8}$ " x 1 $\frac{1}{8}$ " x 48" OAK OR HICKORY.



NOTE: FOR MANUAL INSTALLATIONS THE TRENCH SHALL BE A MINIMUM OF 4" WIDE AND 6" DEEP TO BURY AND ANCHOR THE GEOTEXTILE FABRIC. FOLD MATERIAL TO FIT TRENCH AND BACKFILL & COMPACT TRENCH WITH EXCAVATED SOIL.



DIVERSION RIDGE REQUIRED

WHERE GRADE EXCEEDS 2%

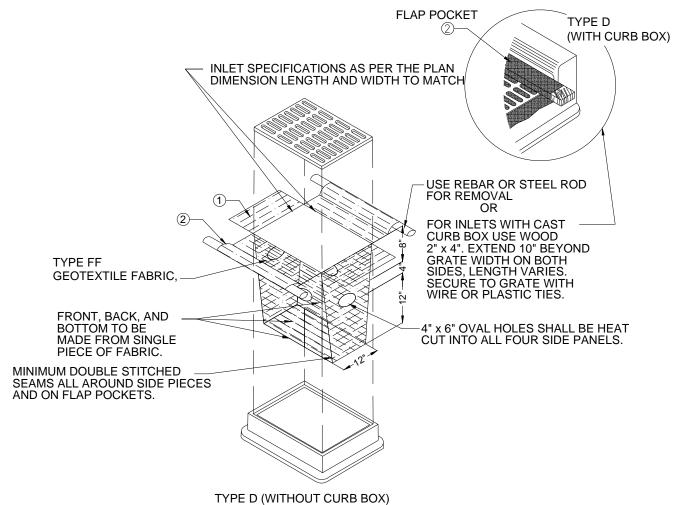
- FILTER FABRIC

ROADWAY

1. THE ENTRANCE SHALL BE MAINTAINED IN A CONDITION THAT WILL PREVENT TRACKING OR FLOWING OF SEDIMENT ONTO PUBLIC RIGHT-OF-WAYS. THIS MAY REQUIRE TOP DRESSING. REPAIR AND/OR CLEANOUT ANY MEASURES USED TO TRAP

- 2. WHEN NECESSARY, WHEELS SHALL BE CLEANED PRIOR TO ENTRANCE ONTO PUBLIC RIGHT-OF-WAY TO PREVENT TRACKING OF SEDIMENT ON TO PUBLIC RIGHT OF WAYS. 3. WHEN WASHING IS REQUIRED, IT SHALL BE DONE ON AN AREA STABILIZED WITH
- CRUSHED STONE THAT DRAINS INTO AN APPROVED SEDIMENT TRAP OR SEDIMENT

TEMPORARY TRACKING PAD



NOTES:

DO NOT CUT CENTRAL LEADER THIN BRANCHES BY 25%, RETAIN NATURAL SHAPE, PAINT ALL CUTS W/ APPROVED TREE PAINT

APPROVED TREE

TRUNK

TOP OF ROOTBALL TO MATCH

PREVIOUS GROWING CONDITIONS

WRAPPING ON CLEAR

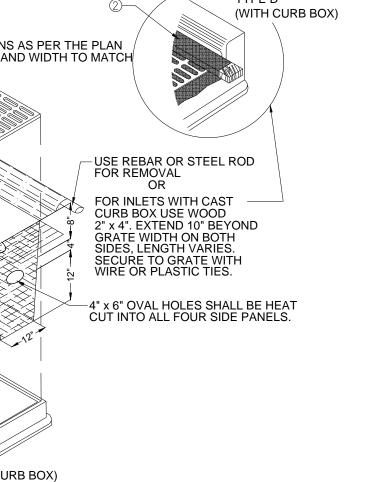
- 1. IF DEPTH IS LESS THAN 30" FROM INLET RIM TO CROWN OF PIPE, USE EITHER TYPE B OR TYPE C INLET PROTECTION.
- 2. FABRIC SIZE SHALL BE 8" (MIN) GREATER ON ALL SIDES OF THE INLET COVER TO PROVIDE A HAND HOLD WHEN MAINTENANCE OR REMOVAL IS REQUIRED. 3. FLAP POCKETS SHALL BE LARGE ENOUGH TO ACCEPT WOOD 2X4.

* TREES OF SAME SPECIES TO BE MATCHED IN GROWTH AND UNIFORMITY. * PLANTING HOLE WIDTH SHALL BE THREE TIMES THE SIZE OF ROOTBALL.

TREES

*ONLY PRUNE BROKEN OR INJURED BRANCHES

INLET PROTECTION / INLET FILTER



PROJECT:

BIRCHWOOD POINT PARKLAND **IMPROVEMENTS**

City of Madison

Department of Public Works

PARKS DIVISION

City-County Building, Suite 104

PO Box 2987

play

Madison, WI 53701-2987

210 Martin Luther King, Jr. Blvd.

SUGAR MAPLE **PARK**

252 SUGAR MAPLE LANE MADISON, WI 53703

Although every effort has been made in preparing these plans and checking them for accuracy, the contractor and subcontractors must check all details and dimensions of their

trade and be responsible for the same. ITEM DATE 04-29-2016 Drawn by: MS Approved by: DD 04-29-2016 Released for Construction 07-19-2016

CONTRACT #:

7603

SHEET NUMBER:

SHEET TITLE:

DETAILS



Phone: 608.833.7530 • Fax: 608.833.1089 YOUR NATURAL RESOURCE FOR LAND DEVELOPMENT

D'ONOFRIO KOTTKE AND ASSOCIATES, INC.

4" SAUCER FILL W/ MULCH & WATER IMMEDIATELY AFTER PLANTING

PLANTER SOIL MIXTURE

TAMPED FIRMLY 6" MIN.

SCARIFY BEFORE PLANTING

FILL W/ PLANTER SOIL MIXTURE

REMOVE TOPE 1/3 BURLAP

2" x 2" x 24" STAKE DRIVEN

REMOVE TOPE 1/3 BURLAP

1' - 0" BELOW GRADE

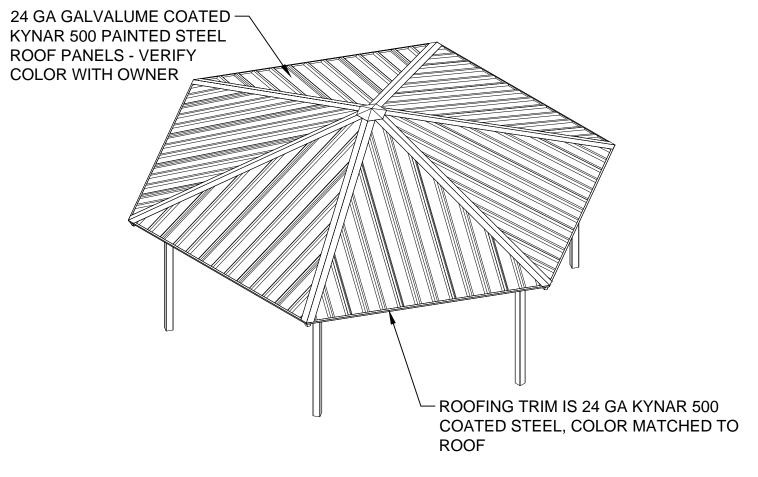
7530 Westward Way, Madison, WI 53717

GENERAL SUN SHADE NOTES

THE PROVIDED DRAWINGS ARE FOR REFERENCE ONLY. SUN SHADE SHALL BE MODEL #HXE28TGSS AS PROVIDED BY POLIGON OR MODEL #HX28TS AS PROVIDED BY ICON. CONTACT SALES REPRESENTATIVE FOR PROJECT SPECIFIC ENGINEERED DRAWINGS & SPECIFICATIONS.

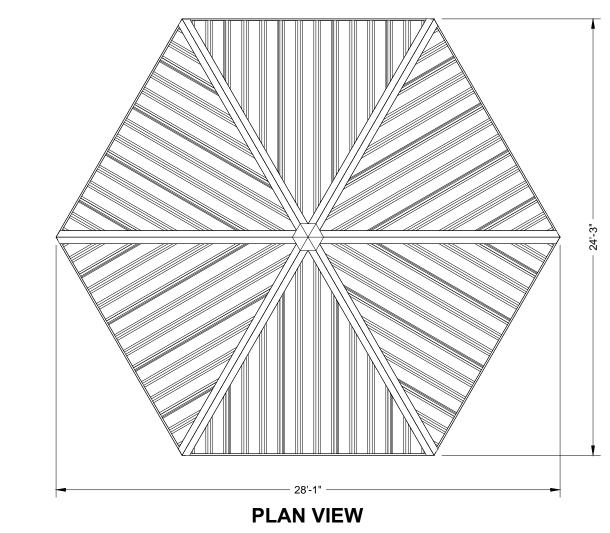
JOHN FINN REESE RECREATION HOLLIE RICKEY GERBER LEISURE PHONE: (800) 848-0351 PHONE: (800) 236-7758

- 2. IT IS RECOMMENDED THAT THE PRIMARY FRAMING INSTALLER & ROOF INSTALLER HAVE A MINIMUM OF FIVE (5) YEARS OF DOCUMENTED EXPERIENCE INSTALLING THIS TYPE OF PRODUCT
- 3. INSTALL SUN SHADE STRUCTURE PER MANUFACTURER'S PLANS & SPECIFICATIONS
- 4. ENGINEERED CONSTRUCTION PLANS WILL BE PROVIDED BY MANUFACTURER
- 5. ROOF TYPE SHALL BE STANDING SEAM OF TONGUE & GROOVE
- 6. VERIFY COLORS WITH OWNER



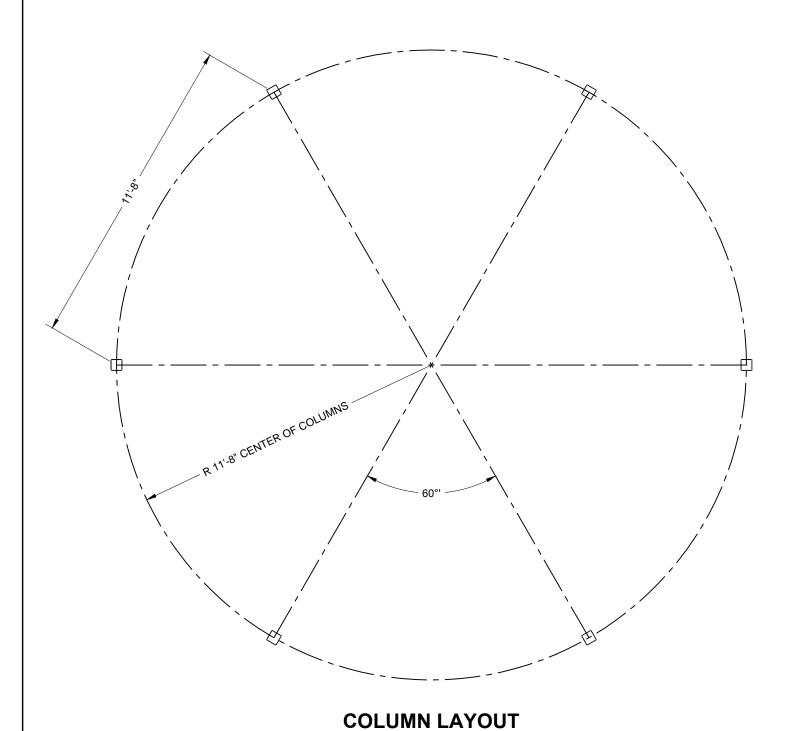
EAVE CHANNEL TRIM IS REINFORCED WITH 18 GA GALVANIZED INNER CHANNEL

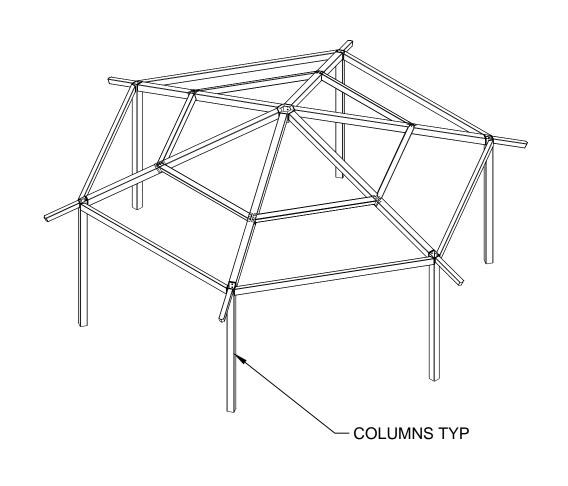
ISOMETRIC VIEW



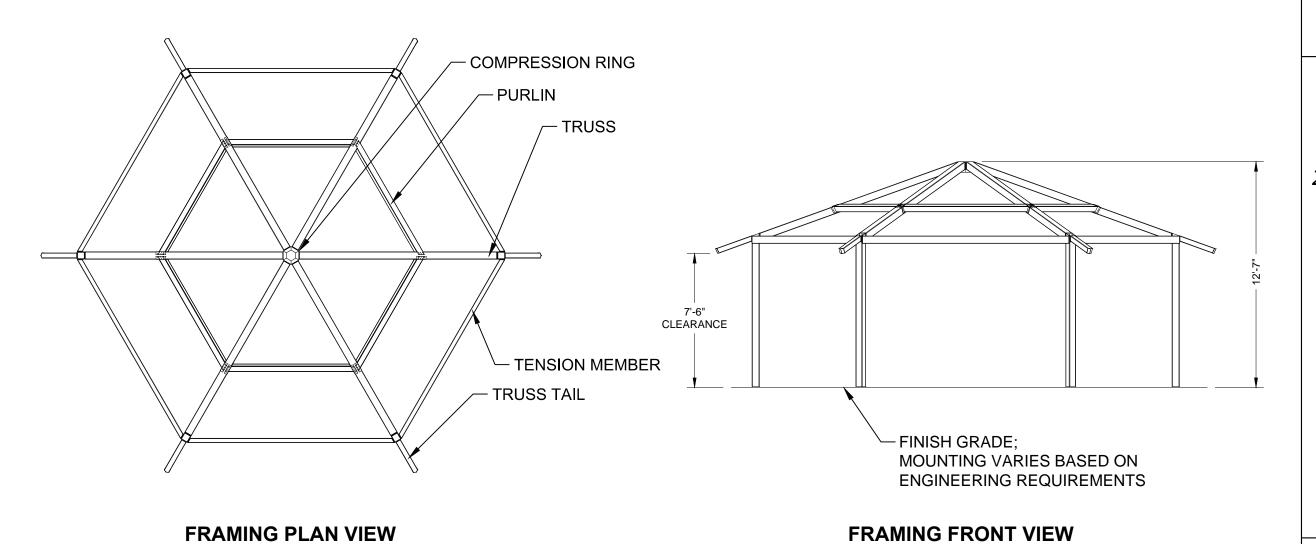
7'-6" CLEARANCE ─FINISH GRADE; MOUNTING VARIES BASED ON **ENGINEERING REQUIREMENTS**

FRONT VIEW









City of Madison
Department of Public Works PARKS DIVISION

City-County Building, Suite 104 210 Martin Luther King, Jr. Blvd. PO Box 2987 Madison, WI 53701-2987

play MADISON PARKS

PROJECT:

BIRCHWOOD POINT PARKLAND *IMPROVEMENTS*

SUGAR MAPLE PARK

252 SUGAR MAPLE LANE MADISON, WI 53703

Although every effort has been made in preparing these plans and checking them for accuracy, the contractor and subcontractors must check all details and dimensions of their trade and be responsible for the same.

ITEM	DATE
Drawn by: MS	04-29-202
Approved by: DD	04-29-202
Released for Construction	07-19-20

CONTRACT #:

SHEET TITLE:

SHEET NUMBER:

DETAILS

7603



7530 Westward Way, Madison, WI 53717 Phone: 608.833.7530 • Fax: 608.833.1089 YOUR NATURAL RESOURCE FOR LAND DEVELOPMENT

